Financial Results Presentation Materials for the Fiscal Year Ended March 31, 2025

TOMOVEL *Future creation for all*

Kyodo Printing Co., Ltd.

May ,15, 2025



01 Summary of Financial Results

- 02 Consolidated Financial Results Forecast for the Fiscal Year Ending March 31, 2026
- **03** Financial Information

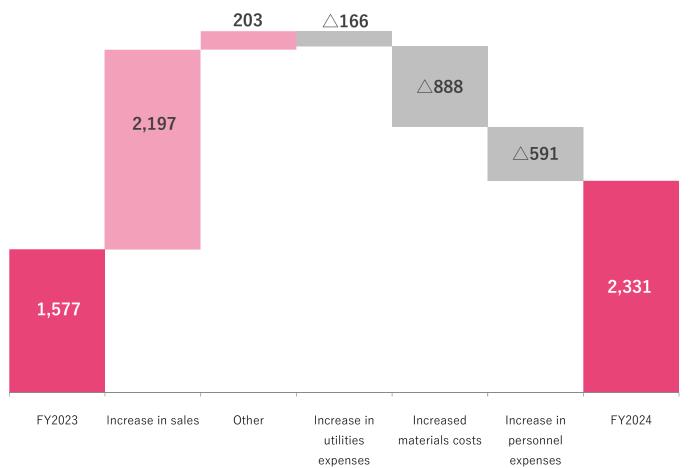
Summary of Financial Results

Highlights of Financial Results for the Fiscal Year Ended March 31, 2025

- Although transportation-related products increased as expected, sales and operating profit were lower than expected due mainly to a decrease in the large-scale orders for in-store sales promotional products, delayed progress in the payment solution business, and difficulty in price negotiations.
- Profit for the current fiscal year increased from the previous fiscal year due mainly to the reduction of cross-shareholdings.

(Million yen)	Results for the Fiscal Year Ended March 31, 2024	Results for the Fiscal Year Ended March 31, 2025	Y/Y change (percentage)	Full-year Forecasts (Rate of Progress)
Net sales	96,992	99,977	+ 2,985 (+3.1%)	104,000 (96.1%)
Operating Profit	1,577	2,331	+ 753 (+47.8%)	3,100 (75.2%)
Ordinary Profit	2,083	2,746	+ 663 (+31.8%)	3,600 (76.3%)
Profit attributable to owners of parent	1,495	3,310	+ 1,814 (+121.3%)	3,250 (101.9%)
Dividends per share	100yen (Payout ratio 50.2%)	140yen (Payout ratio 30.4%)	+ 40 yen	135yen

Analysis of Changes in Operating Profit



(Million yen)

Increase in sales

The increase due to the cost passthrough was roughly ¥1,560 million.

Increase in utilities expenses

Rising electricity prices were the primary factor.

Increased materials costs

Use of IC chips increased, and prices of IC chips and packaging materials rose.

Increase in personnel expenses

Increased the level of wages, including across-the-board salary increases.

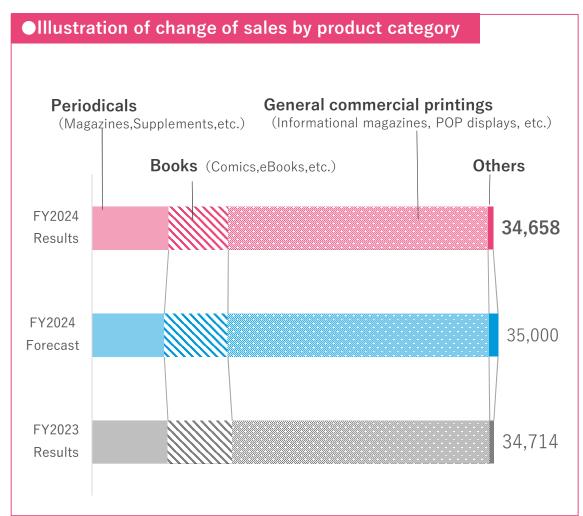
Information communication



"Compared to the forecast" refers to the comparison with the financial results forecast disclosed on May 15, 2024

•Main points

- With regard to price negotiations, while there was progress from the previous fiscal year, the target was not reached.
- Original titles of digital comics struggled as there were no hit products.
- Sales of in-store sales promotional products were lower than expected due to a decrease in the number of projects, stemming mainly from the revision of the plan in response to rising prices.



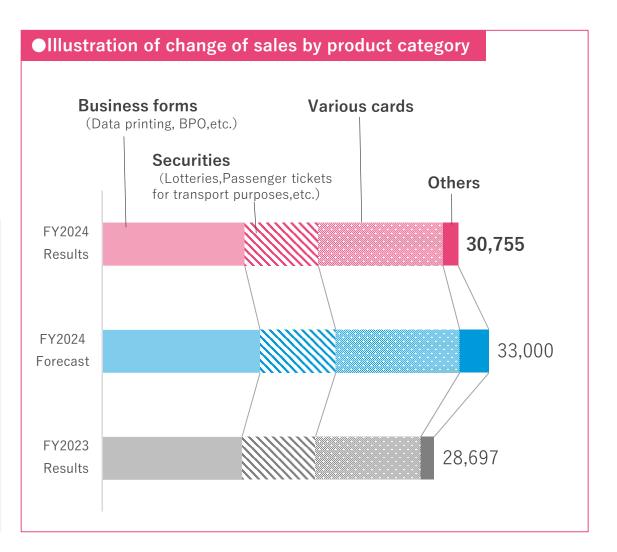
Information security



X"Compared to the forecast" refers to the comparison with the financial results forecast disclosed on May 15, 2024

Main points

- Sales of transportation-related products grew as expected, but BPO for financial institutions were sluggish, and the payment solution business failed to win large contracts as expected, resulting in sales falling short of forecasts.
- Operating profit was close to the financial results forecasts due to price adjustments for some products and a reduction in outsourcing costs through in-house production.



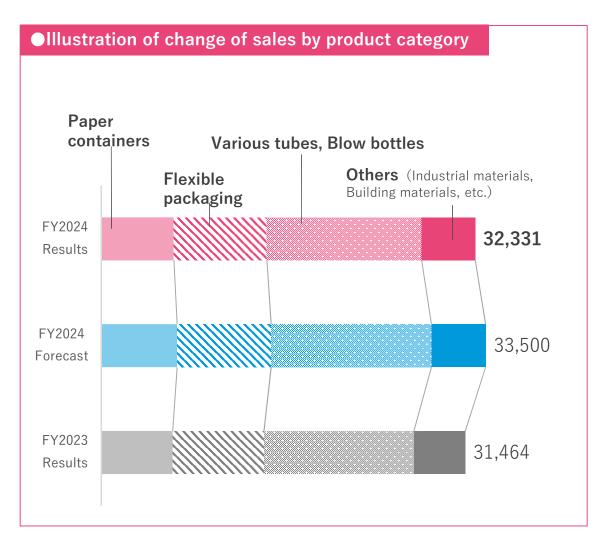
Living and industrial materials



"Compared to the forecast" refers to the comparison with the financial results forecast disclosed on May 15, 2024

•Main points

- Sales exceeded the previous year, but fell below the financial results forecast due to sluggish sales of wrap cartons and tubes for toothpaste.
- Operating profit fell below the financial results forecast due to failure to meet the sales target and some difficulty in price negotiations stemming from the continued rise in prices.



<u>Other</u>

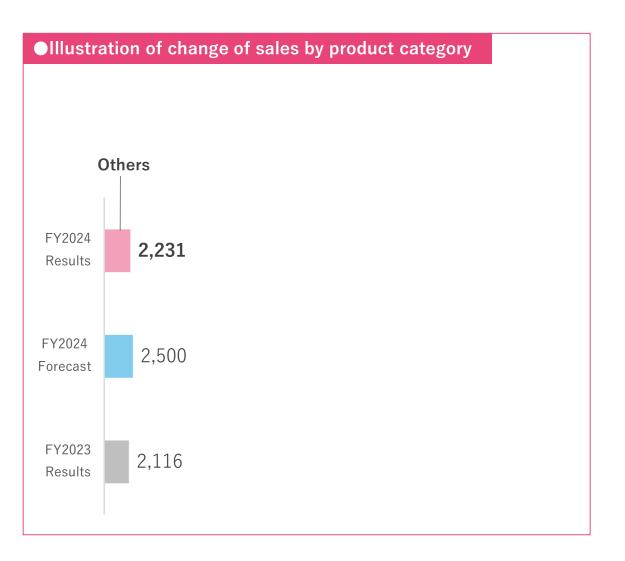


* "Compared to the forecast" refers to the comparison with the financial results forecast disclosed on May 15, 2024

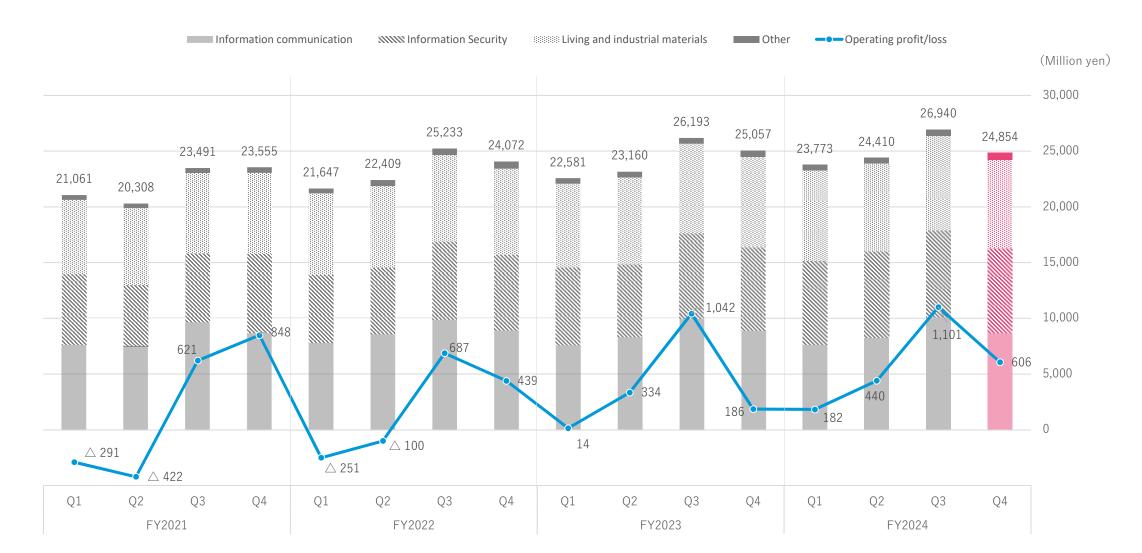
)

●Main points

Operating profit decreased due to rising costs in logistics-related businesses.



Quarterly Results Trend



Purchasing treasury shares



•The purpose of purchasing treasury shares

To pursue a flexible capital policy that responds to the business environment and improve capital efficiency to improve shareholder returns.

The purchase of treasury shares resolved at the meeting of the Board of Directors on November 8, 2024, has been completed as follows.

Resolution at the meeting of the Board of Directors on November 8, 2024

(1)	Class of shares to be pur	rchased	Common stock		
(2)	(2) Total number of shares to be purchased		350,000 shares (maximum)		
			%The percentage to the total number of issued shares (excluding treasury shares) is 4.6%.		
(3)	(3) Total amount of purchase cost		1,000 million yen (maximum)		
(4)	Period of purchase		From November 11, 2024 to May 30, 2025		
(5)	Method of purchase	1 Auction mar	ket on the Tokyo Stock Exchange		
		\odot Purchase through brokerage on the Tokyo Stock Exchange Trading Network			
		Off-Auction Own Share Repurchase Trading System (ToSTNeT-3)			

Cumulative total of treasures shares purchased based on the above Board of Directors resolution (completed as of January 31, 2025)

- (1) Total number of shares purchased 257,500 shares
- (2) Total amount of purchase cost 999,697,000 yen

We performed a stock split with an aim to improve the liquidity of the Company's stock and further expand our investor base by lowering the amount per investment unit.

(1) Method of stock split

With March 31, 2025 as the record date, we performed a split of the common stock held by the shareholders listed or recorded in the final shareholder register as of that same date using a ratio of 4 : 1.

(2) Increased number of shares due to stock split Total number of issued shares before stock split 8.370.000 shares Increase in number of shares due to the stock split 25,110,000 shares Total number of issued shares after stock split 33,480,000 shares Total number of authorized shares after stock split 133,920,000 shares

*On April 1, 2025, upon performing the aforementioned stock split, the Company changed the total number of authorized shares under Article 6 of the Company's Articles of Incorporation

A partial amendment (enhancement) was made to the shareholder benefit system in conjunction with the stock split, aiming to increase the appeal of investing in the Company's stock and encourage more shareholders to hold shares on a medium- and long-term basis.

QUO Card (annual record dates of March 31 and September 30) *The following amendments will be made beginning with the September 30, 2025 record date.

	Number of Shares Held	Benefit Details	
Before	At least 100 shares held for a continuous period of at least 6 months	Our original QUO card equivalent to 1,000 yen	
Amendment	At least 300 shares held for a continuous period of at least 6 months	Our original QUO card equivalent to 3,000 yen	
	At least 200 shares held for a continuous period of at least 6 months (Note1)	Our original QUO card equivalent to 500 yen	
After	At least 400 shares held for a continuous period of at least 6 months (Note2)	Our original QUO card equivalent to 1,000 yen	
Amendment	At least 1,000 shares held for a continuous period of at least 6 months (Note3)	Our original QUO card equivalent to 3,000 yen	

(Note 1) "At least 200 shares held for a continuous period of at least 6 months" means that a record of holding at least 200 shares is recorded at least two consecutive times under the same shareholder number in the shareholder register as of each record date (March 31 and September 30).

(Note 2) "At least 400 shares held for a continuous period of at least 6 months" means that a record of holding at least 400 shares is recorded at least two consecutive times under the same shareholder number in the shareholder register as of each record date (March 31 and September 30).

(Note 3) "At least 1,000 shares held for a continuous period of at least 6 months" means that a record of holding at least 1,000 shares is recorded at least two consecutive times under the same shareholder number in the shareholder register as of each record date (March 31 and September 30).

*The number of shares held on March 31, 2025, which is used to determine the continuous holding requirements on the September 30, 2025 record date, is treated as if the stock split had been performed as of March 31, 2025.

Calendar (annual record dates of March 31) *The following amendments will be made beginning with the March 31, 2026 record date.

	Number of Shares Held	Benefit Details
Before Amendment	100 shares or more (if desired)	Our original calendar
After Amendment	200 shares or more (if desired)	Our original calendar

Consolidated Financial Results Forecast for the Fiscal Year Ending March 31, 2026

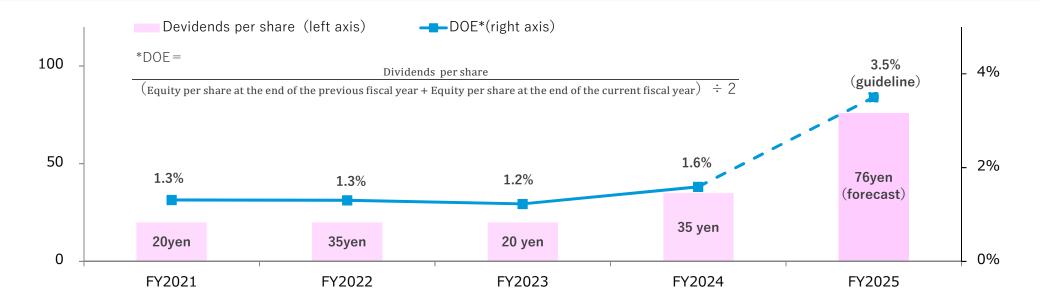
		H1 of FY2024			End of FY2024			
(Million yen)		Previous year's results	Forecasts	Rate of Progress	Previous year's results	Forecasts	Rate of Progress	
Net sales		48,183	49,500	(102.7%)	99,977	103,500	(103.5%)	
	Information communication	15,899	16,000	(100.6%)	34,658	34,800	(100.4%)	
	Information security	15,298	16,000	(104.6%)	30,755	32,500	(105.7%)	
	Living and industrial materials	15,959	16,500	(103.4%)	32,331	34,000	(105.2%)	
	Other	1,024	1,000	(97.6%)	2,231	2,200	(98.6%)	
Operatin	ng Profit	623	700	(+76)	2,331	2,800	(+468)	
	Information communication	∆446	△400	(+46)	△176	△150	(+26)	
	Information security	1,162	950	(△212)	1,954	2,250	(+295)	
	Living and industrial materials	465	700	(+234)	1,211	1,650	(+438)	
	Other (Including reconciliations)	△558	△550	(+8)	△657	△950	(△292)	
Ordinary Profit		918	1,000	(+81)	2,746	3,250	(+503)	
Profit attributable to owners of parent		870	1,100	(+229)	3,310	3,850	(+539)	

• Dividends in the Fiscal Year Ending March 31, 2026

Based on the following policies, we forecast a dividend of 76 yen per share* (comprising an interim dividend of 38 yen and a year-end dividend of 38 yen). *Following the stock split effective April 1, 2025 performed at a ratio of 4 : 1.

- We will set a target of 3.5% for dividend on equity ratio (DOE) as a guideline in order to enhance corporate value and achieve stable shareholder returns.

- At the beginning of the fiscal year, both interim and year-end dividends will be forecast based on a guideline of (Equity at the end of the previous fiscal year + Expected equity at the end of the current fiscal year) $\div 2 \times 1.75\%$, and dividends will be paid out so that the sum of interim dividends and year-end dividends does not fall significantly below 3.5% DOE.





Financial Information

(Million yen)	FY2022 Result	FY2023 Result	Results for the Fiscal Year Ended March 31, 2025	Change	Main changes
Total current assets	45,912	48,074	47,780	△293	_
Total non-current assets	77,558	83,741	78,388	△5,352	- Investment securities $ riangle 3,048$
Total assets	123,471	131,815	126,168	△5,646	—
Total current liabilities	33,800	28,504	26,262	△2,241	- Trade payables $ riangle 3,580$
Total non-current liabilities	31,951	40,190	36,992	△3,198	- Long-term borrowings $ riangle 2,480$
Total liabilities	65,751	68,695	63,255	△5,439	
Total shareholders' equity	51,919	51,500	53,059	1,558	- Retained earnings $+2,518$ - Treasury shares $ riangle 1,000$
Total accumulated other comprehensive income	5,770	11,581	9,833	△1,748	- Valuation difference on available-for- sale securities $\triangle 2,025$
Non-controlling interests	30	38	20	△17	—
Total net assets	57,720	63,120	62,913	△207	_
Total liabilities and net assets	123,471	131,815	126,168	△5,646	_
Equity ratio	46.7%	47.9%	49.8%	1.9P	_

TOMOWEL

Kyodo Printing Co., Ltd.

(Million yen)	Results for the Fiscal Year Ended March 31, 2023	Results for the Fiscal Year Ended March 31, 2024	Results for the Fiscal Year Ended March 31, 2025	Main changes
Net cash provided by (used in) operating activities	23,413	3,107	6,744	- Depreciation $+5,913$ - Decrease in trade payables $\triangle 3,600$ - Decrease in trade receivables $+1,730$
Net cash provided by (used in) investing activities	△4,420	△2,908	∆902	 Purchase of property, plant and equipment and intangible assets △4,117 Proceeds from sale of investment securities +3,150
Free cash flow	18,992	199	5,841	_
Net cash provided by (used in) financing activities	△17,359	266	∆4,637	- Repayments of long-term borrowings $\triangle 2,490$ - Purchase of treasury shares $\triangle 1,000$ - Dividends paid $\triangle 792$
Effect of exchange rate change on cash and cash equivalents	△23	△21	35	_
Net increase (decrease) in cash and cash equivalents	1,609	443	1,240	_
Cash and cash equivalents at beginning of period	8,890	10,500	10,944	_
Cash and cash equivalents at end of period	10,500	10,944	12,184	

These materials are intended to provide management and financial information to investors to help them better understand Kyodo Printing Co., Ltd.

Please use them with the understanding that the following points may apply.

- Financial results forecasts and other forward-looking information is based on the information available to the Company at the time of preparing the materials. At this point, it is difficult to reasonably estimate the impact of the U.S. tariff measures, so we have not taken them into account.
- Please note that actual results may differ from the forecasts and other statements contained herein.
- All investment decisions should be made at the investor's own discretion.
- Although every effort has been made to ensure the accuracy of the information contained herein,

information may be incorrect due to circumstances beyond our control.

【Inquiries】

KYODO PRINTING CO., LTD. Corporate Communication Division

E-mail: koho@kyodoprinting.co.jp

website : https://www.kyodoprinting.co.jp/