FUJITEC

Financial Results Presentation for the Third Quarter Ended December 31, 2024

(FY2024)

February 6, 2025

FUJITEC CO., LTD.

(TSE Prime Section: 6406)



Note: This document has been translated from the Japanese original for reference purposes only. In the event of any discrepancy between this translated document and the Japanese original, the original shall prevail. The Company assumes no responsibility for this translation or for direct, indirect or any other forms of damages arising from the translation.

Executive Summary



Third Quarter Ended December 31, 2024 (FY2024)

- Overall: Posted new records for orders, net sales, and operating income
- Orders: Posted new records in Japan, South Asia, and The Americas & Europe
 - New Installation Business orders had strong growth in Japan and South Asia, while Aftermarket Business orders grew in all segments. Number of maintenance units increased by about 5% year-on-year
- Sales: Posted new records in Japan, South Asia, and The Americas & Europe
 - Double-digit growth in New Installation Business in South Asia and The Americas & Europe, and Japan continued to show strong growth. Aftermarket Business grew in all segments
- Operating income: Posted new records in Japan, South Asia, and The Americas & Europe

Revision to FY2024 Earnings Forecast (Year ending March 31, 2025)

- Overall: Revised the forecast for sales and profit items below operating income downward due to the sluggish.
 Chinese market, but sales and operating income are expected to set new records.
- Sales: Sales in Japan, South Asia, and The Americas & Europe will exceed the plan but decrease in East Asia is
 expected to result in overall shortfall to the plan
- Operating income: The strong performance in Japan will exceed the plan, but it will not be enough to cover the
 loss in East Asia. However, overall performance is expected to exceed the initial plan if the temporary cost posted
 in China is excluded
- Net income: Net income will fall below the plan due to the posting of special costs related to the workforce reduction in China and reduction of deferred tax assets. Annual dividend will remain 165 yen, since the decrease in profit is mainly due to temporary cause

FUJITEC

Consolidated Financial Results for the Q3 Ended December 31, 2024 (FY2024)

Earnings Highlights for FY2024, Q3



Cumulative total of orders, net sales, and operating income for the third quarter breaking previous records

The main cause of the profit decrease for the quarter is the special gain of 5.2 billion from the sale of fixed assets in Hong Kong last year

(Rounded down to nearest million yen)

	FY2023 Q3	FY2024 Q3	Change (%)
Order received	178,486	194,064	8.7
Net sales	166,902	178,102	6.7
Operating income	10,843	13,816	27.4
Ordinary income	14,443	16,681	15.5
Profit attributable to owners of the parent	15,681	11,149	(28.9)
Net income per share	201.02 yen	142.88 yen	-

JPY/USD ex. rate 137.68 yen **151.49 yen**

Earnings by Segment for FY2024, Q3



Aftermarket Business orders expanded in all areas and operating income increased in all segments

<By Business>

(Rounded down to nearest million yen)

		Order received		Net sales			
	FY2023 Q3	FY2024 Q3	Change (%)	FY2023 Q3	FY2024 Q3	Change (%)	
New Installation	72,350	73,513	1.6	70,886	70,303	(0.8)	
Aftermarket	103,503	117,273	13.3	94,347	104,925	11.2	
Other/Adjustments	2,633	3,279	-	1,667	2,874	-	
Total	178,486	194,064	8.7	166,902	178,102	6.7	

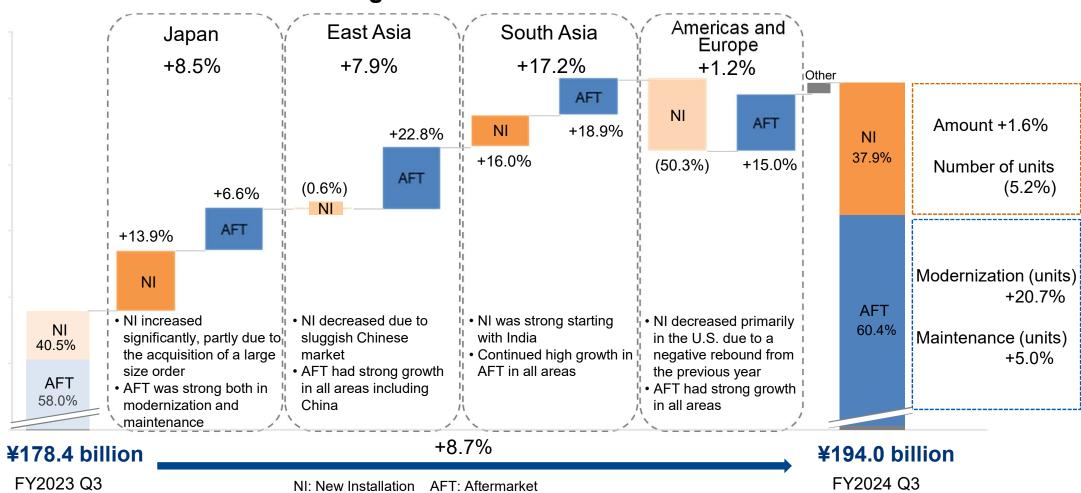
<By Area>

	Order received			Net sales			Operating income		
	FY2023 Q3	FY2024 Q3	Change (%)	FY2023 Q3	FY2024 Q3	Change (%)	FY2023 Q3	FY2024 Q3	Change
Japan	76,648	83,162	8.5	63,357	66,917	5.6	4,041	5,750	1,708
East Asia	49,605	53,539	7.9	59,670	52,986	(11.2)	1,596	1,851	254
South Asia	27,398	32,103	17.2	22,724	28,629	26.0	4,397	4,948	551
Americas & Europe	36,581	37,009	1.2	32,115	40,562	26.3	960	1,346	386
Adjustments	(11,748)	(11,750)	-	(10,965)	(10,993)	-	(152)	(80)	71
Total	178,486	194,064	8.7	166,902	178,102	6.7	10,843	13,816	2,972

Breakdown of Orders for FY2024, Q3



New Installation Business orders had strong growth in Japan and South Asia. Orders for the Aftermarket Business grew in all areas



Figures inside the bars represent composition ratio; others represent YoY growth

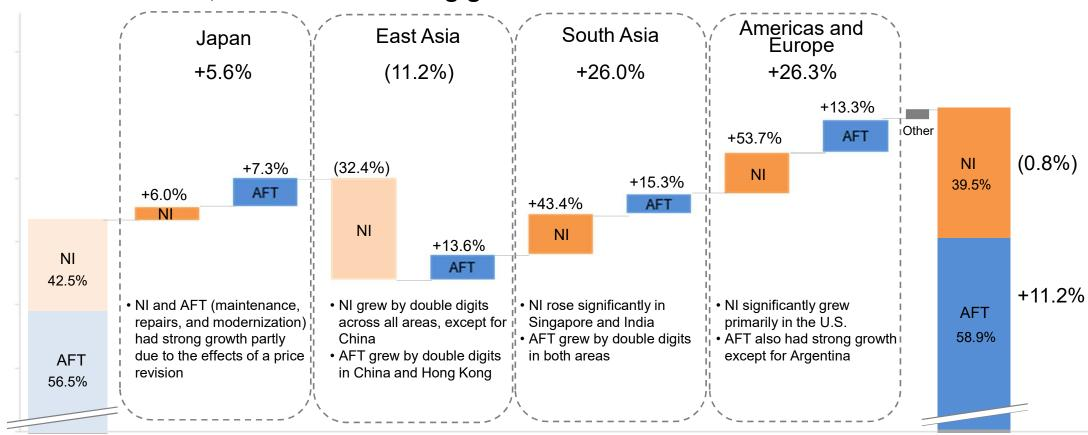
Copyright 2025 Fujitec All Rights reserved

6

Breakdown of Net Sales for FY2024, Q3



Excluding the struggling New Installation Business in East Asia due to the sluggish Chinese market, all areas had strong growth



¥166.9 billionFY2023 Q3

FY2024 Q3

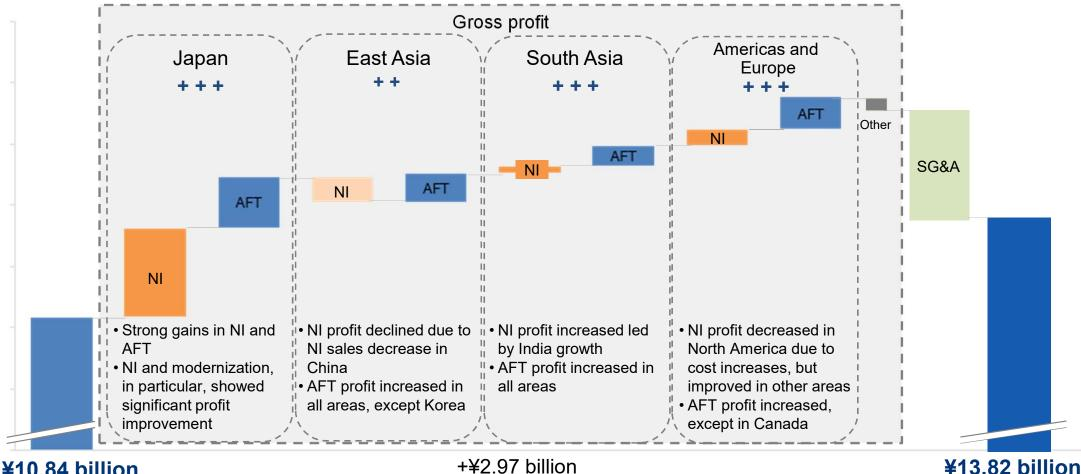
NI: New Installation AFT: Aftermarket

Figures inside the bars represent composition ratio; others represent YoY growth

Breakdown of Operating Income for FY2024, Q3



Profit increased in all segments. In particular, profit and profit margin improved in Japan, continuingly contributing to overall performance



¥10.84 billion +¥2.97 billion FY2023 Q3

NI: New Installation AFT: Aftermarket

*+/- symbols by segment represent YoY ch

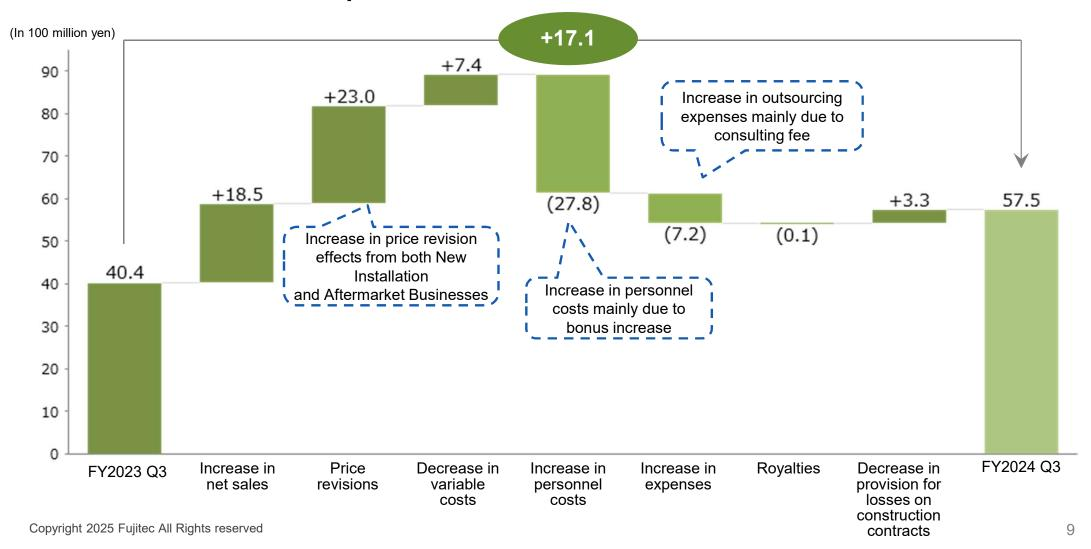
FY2024 Q3

^{*+/-} symbols by segment represent YoY change + + +: >+10%, + +: +5-10%, +: <+5%, - - -: <-10%, - -: -5-10%, -: >-5%

Operating Income Change Factors in FY2024 Q3: Japan



Posted a record-high operating income due to profitability improvement progressed from increased sales and price revisions



(Revised) FY2024 Earnings Forecast



Revised the forecast for sales and items below operating income downward due to the continued sluggish Chinese market and temporary cost posted. However, net sales and operating income are expected to increase compared to the previous year, setting new records

Profit will fall short of the plan due to restructuring expenses incurred (approximately 0.9 billion) and deferred tax assets to be reduced (approximately 1.6 billion) in China

(Rounded down to nearest million yen)

	Revised forecast	Initial plan	Change (%)	FY2023 results	Change (%)
Net sales	242,000	245,000	(1.2)	229,401	5.5
Operating income	16,200	18,100	(10.5)	14,571	11.2
Ordinary income	19,500	20,000	(2.5)	18,717	4.2
Profit attributable to owners of the parent	14,200	16,000	(11.3)	17,830	(20.4)
Net income per share	181.95 yen	205.05 yen	-	228.55 yen	-
Annual dividend	165 yen	165 yen	-	155 yen	-
JPY/USD ex. rate	150.88 yen	145.00 yen		140.44 yen	

Copyright 2025 Fujitec All Rights reserved

(Revised) FY2024 Earnings Forecast by Segment



Net sales are expected to exceed the plan in Japan, South Asia and The Americas & Europe, however, net sales in East Asia are projected to be largely unachieved, and consequently, the overall plan will have a slight shortfall

Although operating income is exceeding the planned figures for Japan and South Asia, as a result of increased temporary costs in addition to a profit decline due to the sluggish Chinese market in East Asia, there will be an overall shortfall to the plan. However, the results are expected to exceed the initial plan if the temporary cost (approx. 2.2 billion yen) posted in China and other area is excluded

(Rounded down to nearest million yen)

	Net sales					Operating income (loss)				
	Revised forecast	Initial plan	Change (%)	FY2023 results	Change (%)	Revised forecast	Initial plan	Change	FY2023 results	Change
Japan	93,000	91,000	2.2	88,072	5.6	8,800	6,500	2,300	6,645	2,154
East Asia	71,000	79,000	(10.1)	79,378	(10.6)	(800)	3,900	(4,700)	1,630	(2,430)
South Asia	39,000	37,000	5.4	31,000	25.8	6,300	5,800	500	5,010	1,289
Americas & Europe	53,000	52,000	1.9	45,776	15.8	1,900	1,900	-	1,455	444
Adjustments	(14,000)	(14,000)	-	(14,826)	-	-	-	-	(169)	-
Total	242,000	245,000	(1.2)	229,401	5.5	16,200	18,100	(1,900)	14,571	1,628

Highlights: Progress of " Move @n 5





Promoted initiatives to contribute to achieving targets in "Move on 5"

Announced "Ele Glance"

- Announced a new product, "Ele Glance" for Japanese market
- · Realized the initiative "Development & Introduction of new standardized product" targeted in "Move On 5"
- The value-added new product will contribute to top-line growth and profit growth
- · Ele Glance is schedule to be on sale around the spring of 2025

Ele Glance



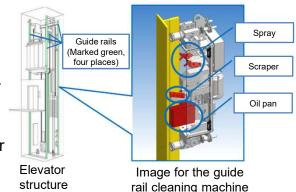




Three lines of space coordination

Labor-saving machine for elevator installation

- · Developed the guide rail cleaning machine. The machine improves the working environment by automating the heavy labor at the installation sites
- The machine enable us to reduce the time required for cleaning guide rails by approx. 30%*



*For the elevator with 15 stops (50m height). Compared to conventional operation.

Features of Ele Glance



- A spatial design for comfort based on CMF*
- Minimized flood risk to elevators, and early recovery facilitation with the main equipment placed at the top
- The remote monitoring system upgraded for advanced maintenance service

*CMF is a designing method that focuses on the three components, color, material, and finish that influences the first impression of the product.

Additional workforce reduction in China

- In addition to workforce reduction in September, additional reduction of 100 employees was implemented in December to respond to deterioration of Chinese market
- As a result, the total workforce reduction in this fiscal year will be approximately 350, which is about 12% of total employee in China
- Related cost of approximately 0.9 billion yen (extraordinary loss) will be posted in Q4 as temporary cost
- The expected effect of the reduction will be approximately 0.9 billion yen per year

Copyright 2025 Fujitec All Rights reserved

Highlights: Initiatives and Awards Received



Issued "Integrated Report 2024"



 Integrated Report was published for stakeholders.



"Integrated Report 2024" English version

Fujitec Hong Kong Celebrated 60th Anniversary

 Fujitec Hong Kong, which was the first Fujitec Group overseas company, celebrated its 60th Anniversary and held an anniversary event



Cumulative shipments from Fujitec India reached 10,000 units

 The cumulative shipments of elevators from Fujitec India's production base, Big Rise, has reached 10,000 units



Scene from the ceremony



Fujitec India HQ/factory

Big Step Received GOOD FACTORY Award







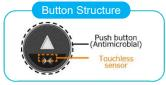
Escalator development and manufacturing base, Big Step (Toyooka City, Hyogo), has received a Factory Management Award of the GOOD FACTORY Award, which is given to factories that are considered as model Japanese manufacturers

Fujitec received an award under the FY2024 Excellent Logistics Partnership Commendation Program

- Fujitec, together with Senko Co., Ltd. received Resilience and Sustainability Award under the FY2024 Excellent Logistics Partnership Commendation Program organized by METI and MLIT
- The continuous initiative to improve efficiency by consolidating transportation between Kanto and Kansai into double-coupled trucks was commended

AirTap technology received the FY2024 Kinki Region Invention Award

The technology used in AirTap,
 "Elevator button switch combined with
 touchless sensors (Japanese Patent
 No. 6841372)" received Shiga
 Prefectural Governor Award of
 FY2024 Kinki Region Invention Award
 organized by Japan Institute of
 Invention and Innovation





1-5cm: Detection area
Up to 1cm: Non-detection area

Major Orders



New Installation

Minato Mirai 21 Central District 52 Block Development Project Plan (Japan) 13 elevators, 8 escalators Total: 21 units

New Installation

Chennai Metro Rail Project (Corridor 3 and 5) (India) 239 elevators

New Installation

Kerry Properties's Jinling Road Project (China) 188 elevators, 85 escalators Total: 273 units

New Installation

Kwong Wah Hospital (Phase 2) (Hong Kong) 29 elevators, 8 escalators Total: 37 units

New Installation

Wonju Xi Centro (Korea) 26 elevators



Kerry Properties's Jinling Road Project (China)



Kwong Wah Hospital (Phase 2) (Hong Kong)



Reference Information

Consolidated Balance Sheets as of December 31, 2024



(Rounded down to nearest million yen)

	(redified down to fiedrest million						
	March 31, 2024	December 31, 2024	Change	Comments			
Current assets	190,484	188,542	(1,942)				
Cash and deposits	80,560	75,131	(5,429)	Decrease in East Asia and South Asia			
Notes and accounts receivable- trade, and contract assets	85,141	86,405	1,263	Increase in South Asia			
Inventory	20,918	23,380	2,462	Increase in Japan			
Other	7,653	7,587	(66)				
Allowance for doubtful losses	(3,789)	(3,961)	(171)				
Fixed assets	65,917	66,397	480				
Property, plant and equipment	39,547	42,326	2,779	Capital investment: +5,647, Depreciation: (3,213), Foreign exchange, etc.: +345			
Intangible fixed assets	6,036	5,912	(124)				
Investments and other assets	20,334	18,159	(2,174)	Deferred tax assets: (1,735)			
Total assets	256,402	254,940	(1,462)				
Current liabilities	84,304	82,937	(1,366)	Advances from customers: +2,549, Accrued income taxes: (2,930), Provision for losses on construction contracts: (1,465)			
Non-current liabilities	6,921	7,467	546				
Net assets	165,177	164,535	(641)	Foreign currency translation adjustments: +5,590, Non-controlling interests: (1,646) Retained earnings: (4,066)			
Shareholders' equity ratio	57.9%	58.6%	0.7pt				
BPS	1,901.28 yen	1,913.95 yen	12.67 yen				

Major Completed Projects



New Installation Provided by Nagasaki Stadium City

Nagasaki Stadium City (Nagasaki, Japan) 20 elevators, 6 escalators

Modernization



Tokyo Big Sight (Tokyo, Japan) 8 escalators
*Includes modernization of 2 units of longest Fujitec escalators in Japan
(height: 22m, length: 45m)

Modernization



Wisma 46 (Indonesia) 19 elevators
*Incudes 6 elevators that operate at 360 meters per minute,
the fastest speed available at Fujitec Indonesia.

New Installation

Escon – Primeria (India) 32 elevators

New Installation

ESTHELL PARAGON MALL (India)
7 elevators, 12 escalators, 4 autowalks Total: 23 units

Modernization

Galleria Tower 3 (United States) 15 elevators

Company Profile



Company name Fujitec Co., Ltd.

Established February 1948

(Listed in First Section of the TSE in February 1974, switched to TSE Prime Market in April 2022)

Head office Big Wing 591-1 Miyata-cho, Hikone City, Shiga Prefecture

Business R&D, manufacture, sale, installation, and maintenance for elevators and escalators

Capital 12.533 billion yen (78,900,000 issued shares)

President and CEO Masayoshi Harada

Officers Directors: 9 (of which 6 are Outside Directors)

Audit & Supervisory Board Members: 4 (of which 2 are Outside Audit & Supervisory Board

Members)

Employees Consolidated: 11,856 (non-consolidated: 3,351)

Affiliated 39 (of which 24 are consolidated subsidiaries)

companies (Japan, East Asia, South Asia, Americas, Europe, Middle East)

Cautionary Note on Forward-looking Statements, etc.



This document contains forward-looking statements regarding Fujitec business and industry trends based on current plans, inferences, expectations, and predictions by Fujitec. These forward-looking statements are subject to various risks and uncertainties.

Known risks, unknown risks, uncertainties, and other factors may lead to results that differ from the forward-looking statements contained herein. Fujitec cannot guarantee the accuracy of forward-looking statements and predictions, and actual results may differ significantly from the future prospects presented herein. All forward-looking statements in this document are made as of February 6, 2025, based on information available to Fujitec at that time. Fujitec will not update or revise any of the forward-looking statements in this document or reflect future events or circumstances in them.

February 6, 2025

FUJITEC CO., LTD.

Financial Results Presentation for the Third Quarter Ended December 31, 2024 (FY2024)

